Department 253 - North Dakota Vision Services - School for the Blind Senate Bill No. 2013

First Chamber Comparison to Base Level

	General Fund	Other Funds	Total
2023-25 First Chamber Version	\$5,147,315	\$1,664,423	\$6,811,738
2023-25 Base Level	4,761,879	1,062,178	5,824,057
Increase (Decrease)	\$385,436	\$602,245	\$987,681

First Chamber Changes

A summary of the first chamber's changes to the agency's base level appropriations and the executive budget is attached as an appendix.

Selected Bill Sections Included in the First Chamber Version

The Senate did not include any other sections related to the North Dakota Vision Services - School for the Blind.

Continuing Appropriations

Visual aid and appliance fund - North Dakota Century Code Section 25-06-10 - A revolving fund for adaptive aids for those who are blind and visually impaired.

Deficiency Appropriations

There are no deficiency appropriations for this agency.

Significant Audit Findings


The operational audit of the North Dakota Vision Services - School for the Blind performed by the State Auditor identified no areas of concern.

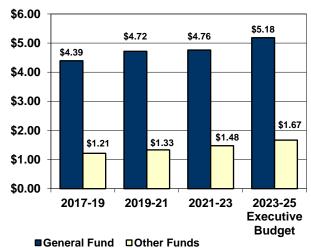
Major Related Legislation

At this time, no major related legislation has been introduced affecting this agency.

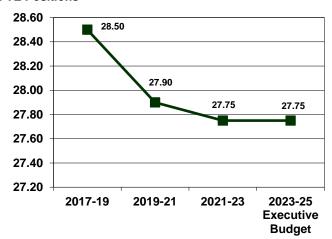
Historical Appropriations Information

Agency Appropriations and FTE Positions





FTE Positions



Ongoing General Fund Appropriations

Ong	oning Contorui		J. 141.0110		
	2015-17	2017-19	2019-21	2021-23	2023-25 Executive Budget
Ongoing general fund appropriations Increase (decrease) from previous biennium	\$4,748,647 N/A	\$4,394,146 (\$354,501)	\$4,717,989 \$323,843	\$4,761,879 \$43,890	\$5,183,902 \$422,023
Percentage increase (decrease) from previous biennium	N/A	(7.5%)	7.4%	0.9%	8.9%
Cumulative percentage increase (decrease) from 2015-17 biennium	N/A	(7.5%)	(0.6%)	0.3%	9.2%

Major Increases (Decreases) in Ongoing General Fund Appropriations

2017-19 Biennium

\$105,800
(\$154,216)
(\$420,173)
(\$73,069)
\$119,203
(\$9,370)
(\$74,312)
\$72,610
\$93,838

One-Time General Fund Appropriations

			P : :		
	2015-17	2017-19	2019-21	2021-23	2023-25 Executive Budget
One-time general fund appropriations	\$0	\$0	\$0	\$0	\$0

Major One-Time General Fund Appropriations 2017-19 Biennium None \$0 2019-21 Biennium None \$0 2021-23 Biennium None \$0 2023-25 Biennium (Executive Budget Recommendation) None \$0

School for the Blind - Budget No. 253 Senate Bill No. 2013 Base Level Funding Changes

	Executive Budget Recommendation			Senate Version				
	FTE Positions	General Fund	Other Funds	Total	FTE Positions	General Fund	Other Funds	Total
2023-25 Biennium Base Level	27.75	\$4,761,879	\$1,062,178	\$5,824,057	27.75	\$4,761,879	\$1,062,178	\$5,824,057
2023-25 Ongoing Funding Changes								
Cost to continue salary increase		\$36,145	\$921	\$37,066		\$36,145	\$921	\$37,066
Salary increase		158,296	17,930	176,226		118,632	13,522	132,154
Health insurance increase		133,744	15,432	149,176		136,821	15,787	152,608
Adds funding for teacher salary increases		93,838		93,838		93,838		93,838
Increases funding from special funds available from trust fund distributions, rents, and service revenue for temporary salaries			30,000	30,000			30,000	30,000
Increases funding from special funds available from trust fund distributions, rents, and service revenue for operating expenses related to Information Technology Department rate increases			7,015	7,015			7,015	7,015
Increases funding from special funds available from trust fund distributions, rents, and service revenue for operating expenses			60,000	60,000			60,000	60,000
Adds funding from special funds available from trust fund distributions, rents, and service revenue for operating expenses for information technology related to a database			10,000	10,000			10,000	10,000
Total ongoing funding changes	0.00	\$422,023	\$141,298	\$563,321	0.00	\$385,436	\$137,245	\$522,681
One-Time Funding Items Adds one-time funding from special funds available from trust fund distributions, rents, and service revenue for operating expenses for equipment less than \$5,000			\$26,000	\$26,000			\$26,000	\$26,000
Adds one-time funding from special funds available from trust fund distributions, rents, and service revenue for capital assets for roof replacement and repair			150,000	150,000			150,000	150,000
Adds one-time funding from special funds available from trust fund distributions, rents, and service revenue for capital assets for south wing gutters			50,000	50,000			50,000	50,000

Adds one-time funding from special funds available from trust fund distributions, rents, and service revenue for capital assets for parking lot update			50,000	50,000			50,000	50,000
Adds one-time funding from special funds available from trust fund distributions, rents, and service revenue for capital assets for door and air conditioner repair			29,000	29,000			29,000	29,000
Adds one-time funding from special funds available from trust fund distributions, rents, and service revenue for capital assets for electrical panel replacement			10,000	10,000			10,000	10,000
Adds one-time funding from special funds available from trust fund distributions, rents, and service revenue for capital assets for east wing flooring and cabinets			45,000	45,000			45,000	45,000
Adds one-time funding from special funds available from trust fund distributions, rents, and service revenue for capital assets for front entrance update			55,000	55,000			55,000	55,000
Adds one-time funding from special funds available from trust fund distributions, rents, and service revenue for capital assets to update student commons area			50,000	50,000			50,000	50,000
Total one-time funding changes	0.00	\$0	\$465,000	\$465,000	0.00	\$0	\$465,000	\$465,000
Total Changes to Base Level Funding	0.00	\$422,023	\$606,298	\$1,028,321	0.00	\$385,436	\$602,245	\$987,681
2023-25 Total Funding Federal funds included in other funds	27.75	\$5,183,902	\$1,668,476 \$0	\$6,852,378	27.75	\$5,147,315	\$1,664,423 \$0	\$6,811,738
Total ongoing changes as a percentage of base level Total changes as a percentage of base level	0.0% 0.0%	8.9% 8.9%	13.3% 57.1%	9.7% 17.7%	0.0% 0.0%	8.1% 8.1%	12.9% 56.7%	9.0% 17.0%

Other Sections in School for the Blind - Budget No. 253

Executive Budget Recommendation

Senate Version

The executive budget did not include any other sections related to the North Dakota Vision Services - School for the Blind.

The Senate did not include any other sections related to the North Dakota Vision Services - School for the Blind.