38.3 million \$58.2 million

Other

Total

STUDY OF THE DEPARTMENT OF HUMAN SERVICES' CASELOADS AND PROGRAM UTILIZATION - BACKGROUND MEMORANDUM

Senate Concurrent Resolution No. 4020 (attached as an <u>appendix</u>) provides for a Legislative Management study of the causes of the increases in the Department of Human Services' caseloads and program utilization and the impact of federal health care reform. The Human Services Committee has been assigned this responsibility for the 2011-12 interim.

Biennium	General Fund	Other Funds	Total
2001-03	\$369,683,875	\$1,047,421,972	\$1,417,105,847
2003-05 Increase (decrease) Increase (decrease) percentage	\$411,081,823 \$41,397,948 11.2%	\$1,097,801,932 \$50,379,960 4.8%	\$1,508,883,759 \$91,777,908 6.5%
2005-07 Increase (decrease) Increase (decrease) percentage	\$484,421,474 \$73,339,651 ¹ 17.8%	\$1,195,640,833 \$97,838,901 8.9%	\$1,680,062,30 \$171,178,552 11.3%
2007-09 Increase (decrease) Increase (decrease) percentage	\$593,916,230 \$109,494,756 ² 22.6%	\$1,290,890,297 \$95,249,464 8.0%	\$1,884,806,52 \$204,744,220 12.2%
2009-11 Increase (decrease) Increase (decrease) percentage	\$652,145,814 \$58,229,584 ³ 9.8%	\$1,638,250,137 \$347,359,840 26.9%	\$2,290,395,95 ⁻ \$405,589,42 ⁻ 21.5%
2011-13 Increase (decrease) Increase (decrease) percentage	\$932,025,219 \$279,879,405 ⁴ 42.9%	\$1,673,400,832 \$35,150,694 21.4%	\$2,605,426,05 ⁻ \$315,030,100 13.8%
¹ Major 2005-07 biennium general fund o	changes:		
Additional state matching funds requipercentage (FMAP)	ired due to changes in the st	ate's federal medical assistance	\$35.1 million
Funding for inflationary increases for ser	6.1 million		
Funding for increased costs and costs re	3.1 million		
Other	29.0 million		
Total	\$73.3 million		
² Major 2007-09 biennium general fund o	changes:		
Additional state matching funds required	\$9.1 million		
Funding for inflationary increases for so 5 percent for the second year	ervice providers of 4 percent for	the first year of the biennium and	20.7 million
Funding for state administration of child	7.5 million		
Funding for increasing the average wage	3.9 million		
Other			68.3 million
Total	\$109.5 million		
³ Major 2009-11 biennium general fund o	changes:		
Additional state matching funds required	\$19.7 million		
Funding source change from the gener American Recovery and Reinvestment A	(66.5 million)		
Funding of rebasing payment rates for h	23.7 million		
Funding for inflationary increases of 6 (hospitals, physicians, chiropractors, ar providers of other services	30.4 million		
Funding for salary and benefit supplem care facilities (\$5.5 million) and indiv (\$7.1 million)	12.6 million		

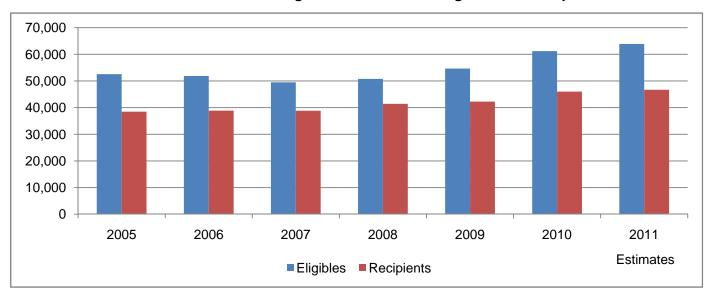
Major 2011-13 biennium general fund changes:	
Additional state matching funds required due to changes in the state's FMAP and replacing federal fiscal stimulus funding relating to FMAP appropriated for the 2009-11 biennium with funding from the general fund	\$171.4 million
Funding for inflationary increases for human services providers, excluding physicians, of 3 percent per year	23.5 million
Funding for increasing the psychiatric innatient hospitalization contract rates at the human service centers	3.4 million

\$1.6 million \$279.9 million

DEPARTMENT OF HUMAN SERVICES - CASELOADS AND PROGRAM UTILIZATION Medical Assistance - Average Annual Medicaid Eligibles and Recipients

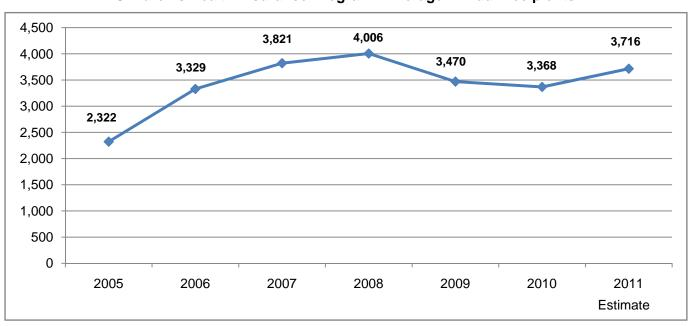
Other

Total

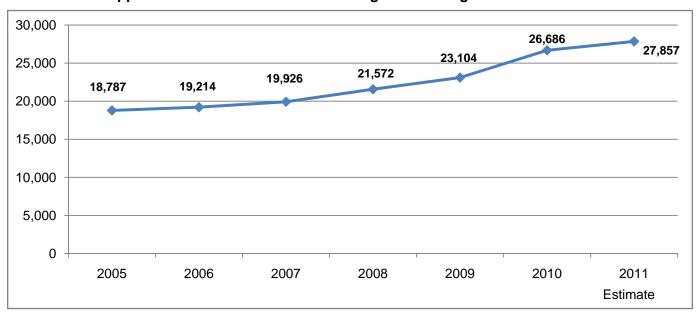


Fiscal Year	Average Annual Eligibles	Average Annual Recipients
2005	52,564	38,496
2006	51,879	38,878
2007	49,486	38,833
2008	50,798	41,435
2009	54,656	42,279
2010	61,200	46,027
2011 (estimates)	63,865	46,694

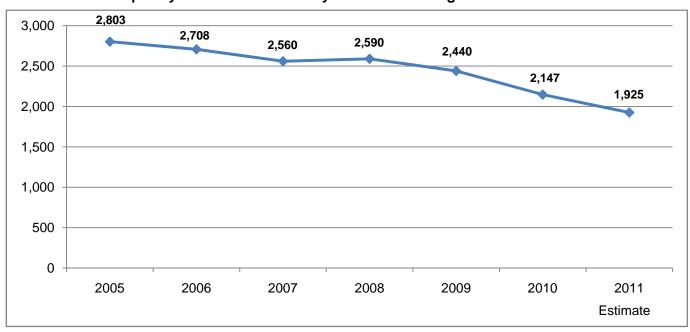
Children's Health Insurance Program - Average Annual Recipients



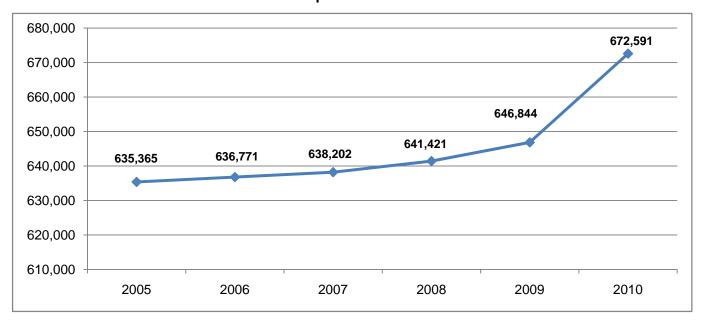
Supplemental Nutrition Assistance Program - Average Number of Cases



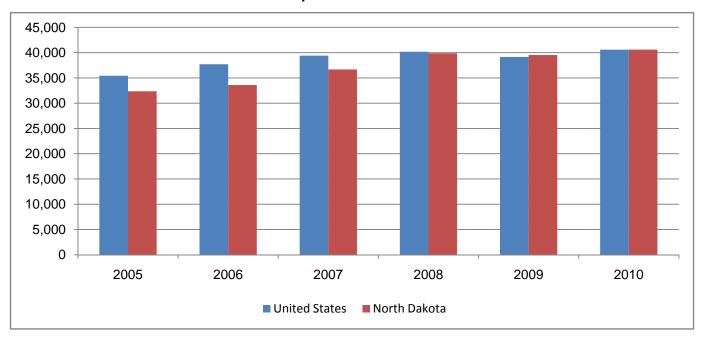
Temporary Assistance for Needy Families - Average Number of Cases



NORTH DAKOTA STATISTICS Total Population Estimates

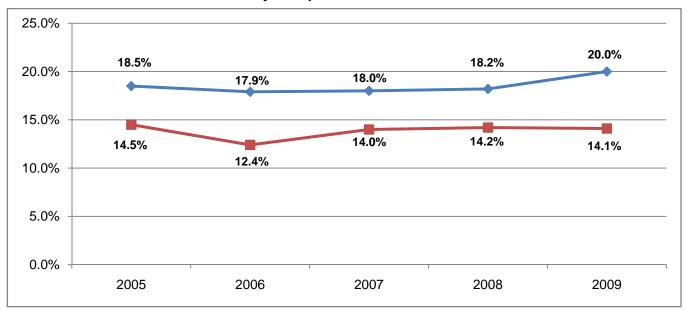


Per Capita Personal Income

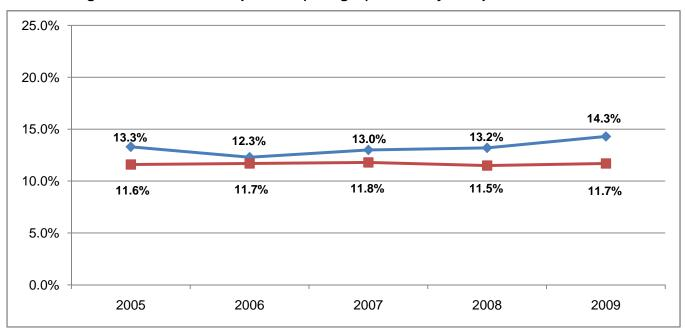


Year	United States	North Dakota
2005	\$35,424	\$32,346
2006	\$37,698	\$33,585
2007	\$39,392	\$36,678
2008	\$40,166	\$39,874
2009	\$39,138	\$39,530
2010	\$40,584	\$40,596

Percentage of North Dakota Population (Children Aged 0 to 17) in Poverty Compared to the United States



Percentage of North Dakota Population (All Ages) in Poverty Compared to the United States



FEDERAL HEALTH CARE REFORM Affordable Care Act

In March 2010 President Barack Obama signed into law two pieces of legislation to implement health care reform in the United States--the Patient Protection and Affordable Care Act (H.R. 3590) and the Health Care and Education Reconciliation Act of 2010 (H.R.4872)--which together are referred to as the Affordable Care Act. The Affordable Care Act crafted new structural models to increase access and affordability of health care coverage, to improve operational governance of the health insurance industry, to provide consumers protection, and to provide new tools for the improvement of the health care delivery system and patient outcomes.

Specifically, the Affordable Care Act provides for the expansion of Medicaid by establishing a national minimum eligibility level of 133 percent of the federal poverty level. In addition, the legislation expanded mandatory categories of Medicaid eligibility for single, childless adults who are not disabled. To finance the coverage for the newly eligible, states will receive 100 percent federal funding for 2014 through 2016, 95 percent federal funding in 2017, 94 percent federal funding in 2018, 93 percent federal funding in 2019, and 90 percent federal funding for 2020 and subsequent years. The legislation also required states to maintain current income

eligibility levels for children in Medicaid and the children's health insurance program until 2019. The provisions of the legislation relating to Medicaid also provide for coverage of preventative services with no recipient costsharing.

PROPOSED STUDY PLAN

The committee may wish to proceed with this study as follows:

- 1. Receive information from the Department of Human Services regarding:
 - a. The department's legislative appropriation for the 2011-13 biennium and anticipated budget needs for the 2013-15 biennium.
 - b. Historical caseloads and program utilization, including information regarding increases and decreases by program and reasons for the changes in caseload and utilization.
 - c. Anticipated and actual caseloads and program utilization for the 2011-13 biennium.
 - d. The estimated impact of the Affordable Care Act on the department's anticipated caseloads and budget.
- 2. Receive testimony from interested persons regarding the study of the Department of Human Services' caseloads and program utilization.
- Develop committee recommendations and prepare any legislation necessary to implement the committee recommendations.
- 4. Prepare a final report for submission to the Legislative Management.

ATTACH:1