Department 232 - University of North Dakota School of Medicine and Health Sciences Senate Bill No. 2003

Dalrymple Executive Budget Comparison to Prior Biennium Appropriations

| | FTE Positions | General Fund | Other Funds | Total |
|--|----------------------|----------------|---------------|---------------|
| 2017-19 Dalrymple Executive Budget ^{1,2,3} | 435.75 | \$56,918,137 | \$139,771,764 | \$196,689,901 |
| 2015-17 Adjusted Legislative Appropriations ^{4,5,6} | 184.58 | 71,681,053 | 0 | 71,681,053 |
| Increase (Decrease) | 251.17 | (\$14,762,916) | \$139,771,764 | \$125,008,848 |

¹The 2017-19 biennium executive budget recommendation for higher education FTE employees reflects a reporting change. See the **FTE Positions** section below for additional information.

²The 2017-19 biennium executive budget recommendation includes the appropriation of certain special funds which were not specifically appropriated in previous bienniums. See the **Special Funds Appropriations** section below for additional information.

³The executive budget provides for a portion of recommended funding for the University of North Dakota (UND) to be transferred to the UND School of Medicine and Health Sciences based on the recommendation of the Commissioner of Higher Education.

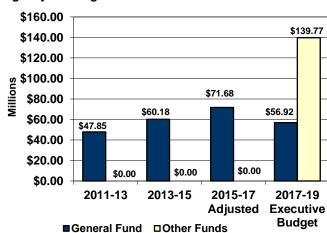
⁴The 2015-17 biennium institution appropriations amounts reflect general fund budget reductions made in August 2016.

⁵The 2015-17 biennium institution appropriations amounts do not include transfers to North Dakota University System institutions from one-time funding pools appropriated to the University System office for campus security and deferred maintenance.

⁶The 2015-17 biennium institution appropriations have been adjusted to reflect a transfer of operations funding of \$5,267,850 from UND to the UND School of Medicine and Health Sciences as provided in Section 30 of 2015 House Bill No. 1003.

Ongoing and One-Time General Fund Appropriations

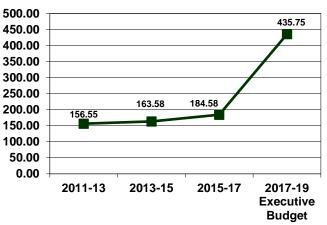
| | Ongoing General Fund Appropriation | One-Time General Fund Appropriation | Total General Fund Appropriation |
|---|---------------------------------------|--|-------------------------------------|
| 2017-19 Dalrymple Executive Budget | \$56,918,137 | \$0 | \$56,918,137 |
| 2015-17 Adjusted Legislative Appropriations | 53,166,247 | 18,514,806 | 71,681,053 |
| Increase (Decrease) | \$3,751,890 | (\$18,514,806) | (\$14,762,916) |



Agency Funding

NOTE: The 2017-19 biennium executive budget recommendation includesNthe appropriation of certain special funds. See the Special FundsCAppropriations section below for additional information.F

FTE Positions



NOTE: The 2017-19 biennium executive budget recommendation includes a change in reporting methods for University System FTE positions. See the **FTE Positions** section below for additional information.

Dalrymple Executive Budget Comparison to Base Level

| | General Fund | Other Funds | Total |
|------------------------------------|--------------|---------------|---------------|
| 2017-19 Dalrymple Executive Budget | \$56,918,137 | \$139,771,764 | \$196,689,901 |
| 2017-19 Base Level | 53,166,247 | 0 | 53,166,247 |
| Increase (Decrease) | \$3,751,890 | \$139,771,764 | \$143,523,654 |

First House Action

Attached is a comparison worksheet detailing first house changes to base level funding and the executive budget.

Dalrymple and Burgum Executive Budget Highlights (With First House Changes in Bold)

| (| | | |
|--|---------------------|-------------|-------------|
| | General Fund | Other Funds | Total |
| 1. Provides funding adjustments through the higher education funding formula as follows: | | | |
| Reduces funding for institution operations. (This is in addition to the August 2016 general fund budget reduction of \$5,024,193 for school operations.) (The Burgum budget further reduced funding for institution operations.) | (\$794,851) | \$0 | (\$794,851) |
| Adjusts funding to reflect changes in completed student credit-hours | 4,546,741 | 0 | 4,546,741 |
| • Adds funding for inflationary increases, including employee compensation and benefit adjustments. (The Burgum budget removed funding for salary increases and provided for employees to pay for a portion of health insurance.) The Senate removed funding for the salary increases. | 0 | 0 | 0 |
| Total | \$3,751,890 | \$0 | \$3,751,890 |

NOTE: The executive budget recommendation includes certain funding formula adjustments for the UND School of Medicine and Health Sciences in the UND budget. Section 10 of Senate Bill No. 2003 authorizes UND to transfer funds to the UND School of Medicine and Health Sciences based on the recommendations of the Commissioner of Higher Education.

FTE Positions

The 2017-19 biennium executive budget recommendation includes authorization of all FTE positions for institutions and entities under the control of the State Board of Higher Education, including positions supported by special funds. Previously, only FTE positions supported by the general fund were authorized.

Special Funds Appropriations

The 2017-19 biennium executive budget recommendation includes appropriation authority of all special funds received by the University System office and institutions. Previously, special funds appropriations for the University System office and institutions were provided only for certain items, such as capital projects.

Other Sections in Senate Bill No. 2003

Carryover authority - Section 4 continues the authorization through July 31, 2019, for institutions under the control of the State Board of Higher Education to carry over unexpended appropriations at the end of a biennium.

Additional funds appropriation authority - Section 5 appropriates any additional special funds received by entities under the control of the State Board of Higher Education to the respective entities.

Project management oversight - Section 6 requires capital projects authorized by the State Board of Higher Education to have adequate project oversight by an institution official or representative of an external entity.

Transfer authority - Section 8 provides that the State Board of Higher Education may transfer funds between an institution's operations and capital assets line items.

FTE positions - Section 9 authorizes the State Board of Higher Education to adjust FTE positions as needed, subject to the availability of funds, for institutions and entities under its control.

UND School of Medicine and Health Sciences funding - Section 10 provides that a portion of the operations funding appropriated to UND be transferred to the UND School of Medicine and Health Sciences based on the recommendation of the Commissioner of Higher Education.

Tuition rate increase limit - Section 14 limits resident tuition rate increases to 3 percent per year during the 2017-19 biennium except for programs under the UND School of Medicine and Health Sciences, UND School of Law, and NDSU College of Pharmacy. The section authorizes the State Board of Higher Education to increase resident tuition rates by an additional 1 percent per year if the funding is matched \$2 to \$1 by an institution and used for deferred maintenance and other capital needs.

Extraordinary repairs matching funds - Section 15 requires institutions to match state extraordinary repairs funding on a \$2 to \$1 basis using operations or other funding.

Employee reductions - Section 17 provides legislative intent that if an institution reduces FTE positions, any reductions are to be applied among all classifications of employees with emphasis on senior administrator positions. The section also requires reports to the Legislative Management regarding employee reductions, including whether any employees in an administrative position have been transferred to a different position at an institution.

Additional Funds Appropriation Authority

Additional special funds received - Section 5 of Senate Bill No. 2003 appropriates any additional federal, private, and other local funds received by entities under the control of the State Board of Higher Education, including tuition revenue, to the respective entities during the 2017-19 biennium.

Significant Audit Findings

There were no significant audit findings for this institution.

Major Related Legislation

House Bill No. 1030 - Legislative approval of campus improvements - Increases the minimum cost of higher education campus improvements that require the consent of the Legislative Assembly or the Budget Section from \$385,000 to \$700,000 and removes the authority of the Budget Section to approve the construction of any new building or any addition to a building under the control of the State Board of Higher Education.

Senate Bill No. 2299 - UND School of Medicine and Health Sciences Advisory Board membership - Adjusts the membership of the UND School of Medicine and Health Sciences Advisory Board by adding a representative of the North Dakota Center for Nursing.

North Dakota University System Institutions Senate Bill No. 2003 Base Level Funding Changes

| | Burgum Executive Budget Recommendation (Changes to Dalrymple Budget in Bold) | | | | Se | nate Version | | |
|---|---|----------------|-----------------|--------------------|-----------------|----------------|-----------------|--------------------|
| | FTE Position | General Fund | Other Funds | Total | FTE Position | General Fund | Other Funds | Total |
| 2017-19 Biennium Base Level | 2,297.00 | \$566,966,411 | \$0 | \$566,966,411 | 2,297.00 | \$566,966,411 | \$0 | \$566,966,411 |
| 2017-19 Ongoing Funding Changes | | | | | | | | |
| Operating reduction to 85 percent (net of August 2016 budget reductions) | | (\$45,331,500) | | (\$45,331,500) | | (\$45,331,500) | | (\$45,331,500) |
| Operating reduction to 80 percent | | (31,438,514) | | (31,438,514) | | (31,438,514) | | (31,438,514) |
| Student credit-hour completion adjustment | | 11,889,022 | | 11,889,022 | | 11,889,022 | | 11,889,022 |
| Hold-harmless provision | | 2,432,723 | | 2,432,723 | | 2,309,626 | | 2,309,626 |
| Salary increase | | | | 0 | | | | 0 |
| Health insurance increase | | 5,698,261 | 12,999,463 | 18,697,724 | | 5,711,443 | 13,192,760 | 18,904,203 |
| Employee portion of health insurance | 4,294.36 | (3,093,242) | (6,809,866) | (9,903,108) | 4,294.36 | | 1,803,054,657 | U 1 002 054 657 |
| Special funds appropriations and FTE positions reporting change | 4,294.30 | | 1,803,054,657 | 1,803,054,657 | 4,294.30 | | 1,003,054,057 | 1,803,054,657 |
| UND School of Medicine residency positions (student loan trust fund) | | | | 0 | | | 15,200,000 | 15,200,000 |
| Total ongoing funding changes | 4,294.36 | (\$59,843,250) | \$1,809,244,254 | \$1,749,401,004 | 4,294.36 | (\$56,859,923) | \$1,831,447,417 | \$1,774,587,494 |
| One-time funding items | | | | | | | | |
| VCSU fine arts building (strategic investment and improvements fund) | | | \$0 | \$0 | | | | \$0 |
| NDSU new residence hall | | | 39,505,000 | 39,505,000 | | | 39,505,000 | 39,505,000 |
| NDSU University Village replacement | | | 10,000,000 | 10,000,000 | | | 10,000,000 | 10,000,000 |
| UND Chester Fritz Library project | | | 21,000,000 | 21,000,000 | | | 21,000,000 | 21,000,000 |
| UND Gamble Hall renovation | | | 70,000,000 | 70,000,000 | | | 70,000,000 | 70,000,000 |
| Total one-time funding changes | 0.00 | \$0 | \$140,505,000 | \$140,505,000 | 0.00 | \$0 | \$140,505,000 | \$140,505,000 |
| Total Changes to Base Level Funding | 4,294.36 | (\$59,843,250) | \$1,949,749,254 | \$1,889,906,004 | 4,294.36 | (\$56,859,923) | \$1,971,952,417 | \$1,915,092,494 |
| 2017-19 Total Funding | 6,591.36 | \$507,123,161 | \$1,949,749,254 | \$2,456,872,415 | 6,591.36 | \$510,106,488 | \$1,971,952,417 | \$2,482,058,905 |

North Dakota University System Institutions

Appropriations Comparisons to the Original and Adjusted Base Budgets

General Fund Appropriations Adjustments

| (As a result of the August 2016 General Fund Budget Reductions) | | | | | |
|---|---------------|---------------|---------------|--|--|
| | Ongoing | One-Time | Total | | |
| 2015-17 original general fund appropriations | \$614,453,986 | \$125,484,018 | \$739,938,004 | | |
| General fund reductions | (47,487,575) | (978,362) | (48,465,937) | | |
| Adjusted 2015-17 appropriations | \$566,966,411 | \$124,505,656 | \$691,472,067 | | |
| Dalrymple Executive Budget changes | (23,572,898) | (124,505,656) | (148,078,554) | | |
| 2017-19 Dalrymple Executive Budget | \$543,393,513 | \$0 | \$543,393,513 | | |

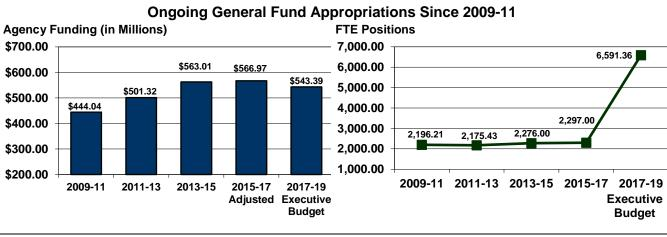
Summary of August 2016 General Fund Budget Reductions

| | Ongoing | One-Time | Total |
|--|----------------|-------------|----------------|
| Reduced funding for institution operations | (\$47,487,575) | \$0 | (\$47,487,575) |
| Reduced funding for capital projects and one-time items | 0 | (978,362) | (978,362) |
| Total reductions | (\$47,487,575) | (\$978,362) | (\$48,465,937) |
| Percentage reduction to ongoing and one-time general fund appropriations | (7.73%) | (0.78%) | (6.55%) |

2017-19 Dalrymple Executive Budget Changes to the Original and Adjusted Base Budgets

| | Changes to Original Budget | Budget Reduction Adjustments | Changes to Adjusted Budget |
|--|-------------------------------|---------------------------------|-------------------------------|
| Reduces funding for institution operations | (\$92,819,075) | \$47,487,575 | (\$45,331,500) |
| Adjusts funding for changes in completed student credits | 11,889,022 | 0 | 11,889,022 |
| Provides funding to limit funding reductions through the funding formula (hold-harmless provision) | 2,398,619 | 0 | 2,398,619 |
| Adds funding for inflationary increases including employee compensation and benefit adjustments | 7,470,961 | 0 | 7,470,961 |
| Total | (\$71,060,473) | \$47,487,575 | (\$23,572,898) |

North Dakota University System Institutions



Historical Appropriations Information

| Ongoing General Fund Appropriations | | | | | | |
|---|---------------|---------------|---------------|---------------------|---|--|
| | 2009-11 | 2011-13 | 2013-15 | 2015-17 Adjusted | 2017-19 Dalrymple Executive Budget | |
| Ongoing general fund appropriations | \$444,044,023 | \$501,323,720 | \$563,008,934 | \$566,966,411 | \$543,393,513 | |
| Increase (decrease) from previous biennium | N/A | \$57,279,697 | \$61,685,214 | \$3,957,477 | (\$23,572,898) | |
| Percentage increase (decrease) from previous biennium | N/A | 12.9% | 12.3% | 0.7% | (4.2%) | |
| Cumulative percentage increase (decrease) from 2009-11 biennium | N/A | 12.9% | 26.8% | 27.7% | 22.4% | |

Major Increases (Decreases) in Ongoing General Fund Appropriations

2011-13 Biennium

| Provided funding for salary increases, health insurance increases, retirement contribution increases, and utility cost increases | \$35,000,000 |
|--|----------------|
| 2. Provided funding for campus equity and student affordability initiatives | \$15,240,000 |
| 2013-15 Biennium | |
| 1. Provided funding for campus equalization payments | \$16,526,024 |
| Provided funding for salary increases, health insurance increases, retirement contribution increases, and utility cost increases | \$39,475,866 |
| 2015-17 Biennium (Original Amounts) | |
| Provided funding base credit rate adjustments for inflation. (This item was affected by the August 2016 budget reductions.) | \$13,583,565 |
| Provided funding for base funding formula adjustments including campus equalization adjustments. (This item was affected by the August 2016 budget reductions.) | \$40,201,487 |
| 2017-19 Biennium (Dalrymple and Burgum Executive Budget Recommendations) | |
| Reduces funding for institution operations. (The Burgum budget further reduced funding for institution operations.) | (\$45,331,494) |
| 2. Adjusts funding for changes in completed student credits | \$11,889,020 |
| 3. Provides funding to limit funding reductions through the funding formula (hold-harmless provision) | \$2,398,619 |
| 4. Adds funding for inflationary increases including employee compensation and benefit adjustments. (The Burgum budget removed funding for salary increases and provided for employees to pay for a portion of health insurance.) The Senate removed funding for the salary increases. | \$7,470,957 |